Atta Educational Company

Investor Presentation Q1 2021





Introduction to Ataa Educational Company ("Ataa")




Ataa snapshot

61M SAR Revenues (Q1 2021) (25%) Decline	81M SAR Revenues (Q1 2020)	5M SAR Net Income (Q1 2021)	16M SAR Net Income (Q1 2020)
21M SAR EBITDAR (Q1 2021) (35%) Decline	32M SAR EBITDAR (Q1 2020)	34% (Q1 2021) EBITDA Margin	39% (Q1 2020)
25,223 Number Of Student (Q1 2021) (8%) Decline	27,563 Number Of Student (Q1 2020)	15 Student to teacher ratio (Q1 2021)	12.3 Student to teacher ratio (Q1 2020)

Leading K-12 operator with one of the most diversified offerings in KSA

Note:

^{1.} As of 3M 2021 (ending October 2021), unless mentioned otherwise

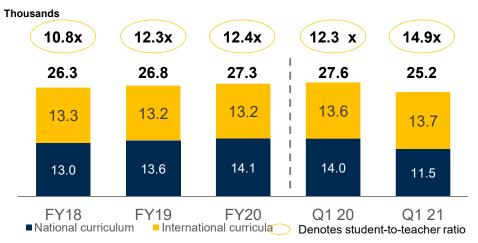


Key Financial Summary

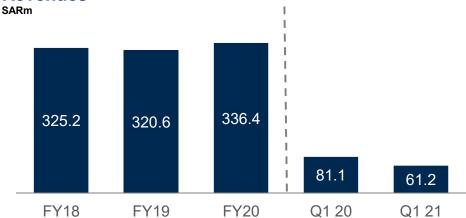
Robust financial performance despite economic headwinds



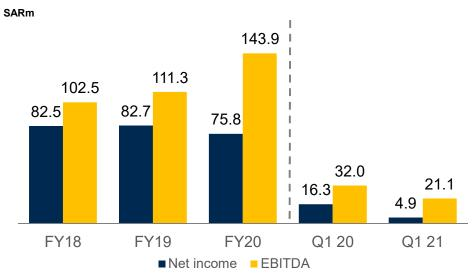




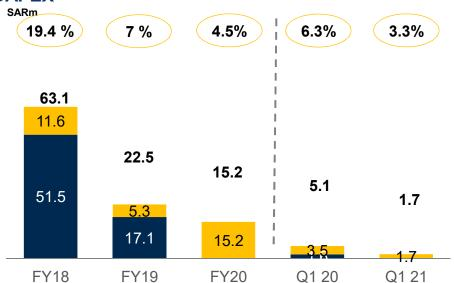




Net Income and EBITDA



CAPEX



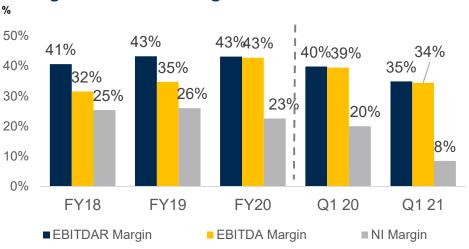
■ Ishbelia capex ■ Maintenance capex

Denotes CAPEX as a percentage of Revenues

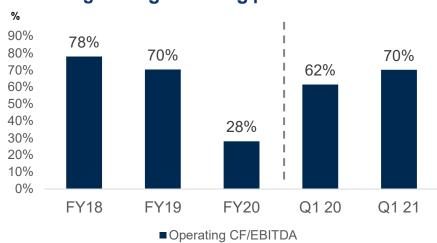




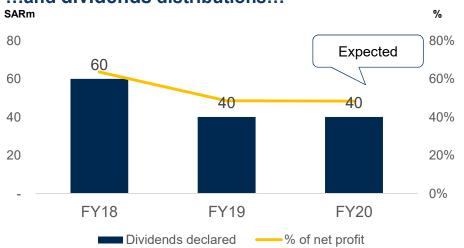
Strong sustainable margins...



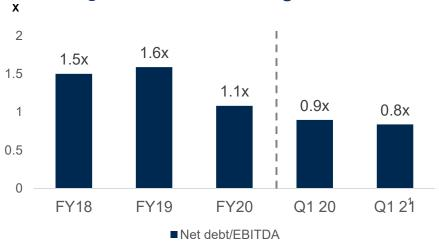
...driving cash generating profile...







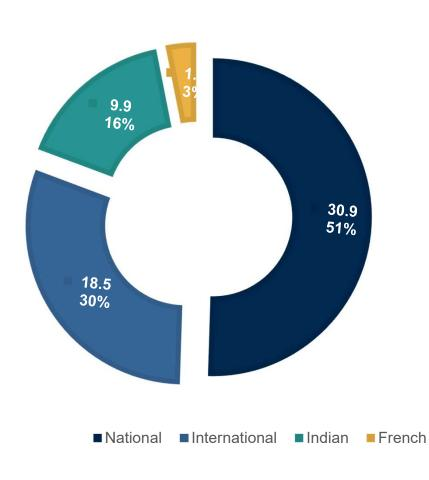
...with significant headroom to grow



Revenue Break-Down



Revenue by School



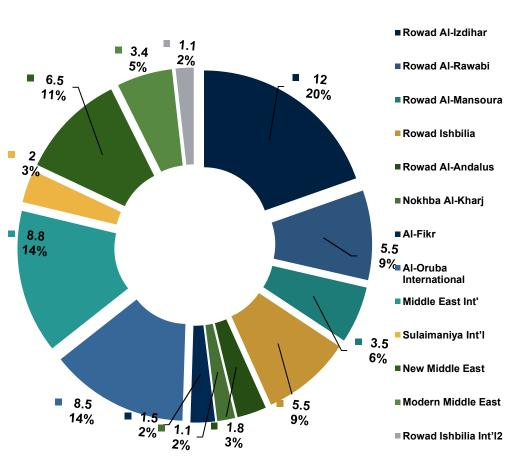
Segment Reporting

SR in 000s	Q1 2020	%	Q1 2021	%	Var (YTD 20-21)
National	49,892	62%	30,959	51%	(37.9%)
International	21,533	26%	18,461	30%	(14.3%)
Indian	7,378	9%	9,860	16%	33.6%
French	2,307	3%	1,946	3%	(15.6%)
Total net revenue	81,110		61,226		(24.5%)

Revenue Break-Down

مركة على التعليمية

Revenue by School



Revenue by Type

SR in 000s	Q1 2020	%	Q1 2021	%	Var (YTD 20- 21)
Rowad Al-Izdihar	18,534	23%	12,034	20%	(35.1%)
Rowad Al-Rowabi	9,312	12%	5,502	9%	(40.9%)
Rowad Al-Mansoura	5,707	7%	3,550	6%	(37.8%)
Rowad Ishbilia	9,151	11%	5,443	9%	(40.5%)
Rowad Al-Andalus	3,339	4%	1,846	3%	(44.7%)
Nokhba Al-Kharj	1,615	2%	1,131	2%	(30.0%)
Al-Fikr	2,234	3%	1,454	2%	(34.9%)
Al-Oruba International	12,032	15%	8,515	14%	(29.2%)
Middle East Int'	7,597	9%	8,796	14%	15.8%
Sulaimaniya Int'l	2,307	3%	1,946	3%	(15.7%)
New Middle East	4,868	6%	6,434	10%	32.2%
Modern Middle East	2,510	3%	3,426	6%	36.5%
Rowad Ishbilia Int'l2	1,904	2%	1,150	2%	(39.6%)
Total net revenue	81,110		61,226		(24.5%)

Ataa school portfolio

Overview of national curriculum portfolio

















Al-Fikr

Curriculum
Area (sqm)
Ownership
Classrooms
Capacity
Number of students
Utilization
Avg. net













60,600	
00,000	

KIKE



14,225

18.562

175

12,100

11.046

9.600

Owned / leased

Owned

174

Owned

115

Owned

Owned

Leased

Leased

245

6,125

4,350

2,875

4,375

64

46

49

3,119

1,994

1,600

920

980

1,731

2,564

820

709

550

51%

46%

60%

59%

51%

77%

56%

tuition (SAR)

19,405

14,291

6%

10.811

11,668

12,188

8,375

0%

13,786

EBITDA contribution1

> Student to 14.2

20%

4%

8%

1%

2%

teacher ratio

16.8

16.8

14.9

15.9

13.7

13.7

Note:

^{1.} As of 3M 2021 (ending October2021), unless mentioned otherwise

Ataa school portfolio

Overview of international curriculum portfolio



	الأعلى المناطقة الإعلام المناطقة الإعلام المناطقة المناط			ATTACH TOOL TOOL TOOL TOOL TOOL TOOL TOOL TOO		MEIS
	Rowad Ishbilia Int'l²	Al-Oruba International	Middle East Int'	Sulaimaniya Int'l	New Middle East	Modern Middle East
Curriculum					•	•
Area (sqm)	9,240	19,485	4,558	2,641	7,981	14,000
Ownership	Owned	Leased	Leased	Leased	Leased	Leased
Classrooms	108	142	148	44	233	142
Capacity	2,700	3,550	3,600	880	4,660	3,550
Number of students	404	2,560	2,590	649	4,719	2,814
Utilization	15%	72%	72%	73%	101%	79%
Avg. net tuition (SAR)	16,085	16,448	14,229	13,333	6,919	5,421
EBITDA contribution ¹	2%	17%	17%	3%	11%	9%
Student to teacher ratio	10.3	16.4	14.3	8.9	15.3	16.9

Note:

^{1.} As of 3M 2021 (ending October2021), unless mentioned otherwise

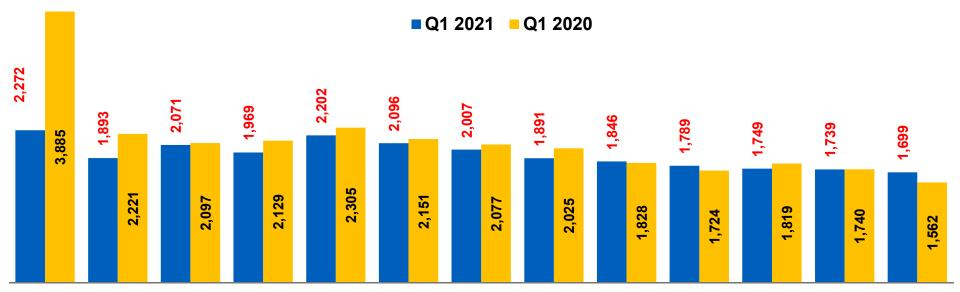
Ataa school portfolio

Highly diversified student base with further room to consolidate

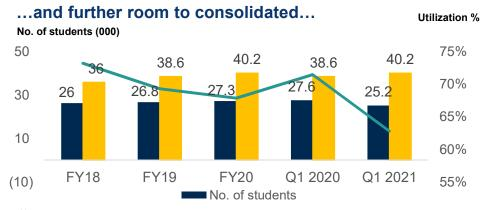


Stable student base across different grades...

Number of students in each grade as of 2021(# students)

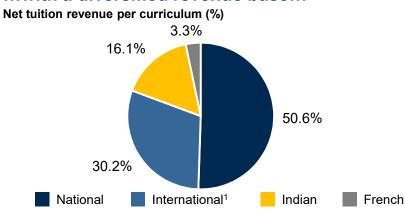


KG 1st Grade 2nd Grade 3rd Grade 4th Grade 5th Grade 6th Grade 7th Grade 8th Grade 9th Grade 10th Grade11th Grade12th Grade



Notes: 1. International refers to the American and British Curriculums

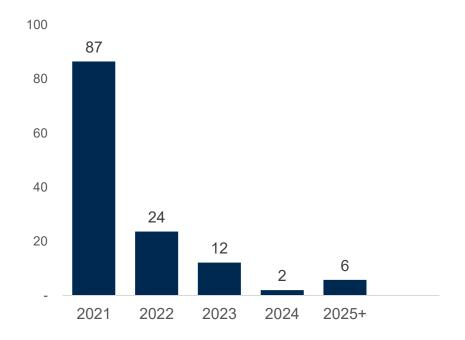
...with a diversified revenue base...



. DEBT SUMMARY



...DEBT MATURITY PROFILE ...



■ Term Loans

Term Loans

SR in 000s	Q1 2021	%
2021	86,519	67%
2022	23,599	18%
2023	12,112	9%
2024	1,904	1%
2025	1,904	1%
2026	1,904	1%
2027	1,904	1%
Total	129,846	

Challenges

- Uncertainty associated with the Coronavirus pandemic and schooling return to the normal.
- New decisions and regulations issued by the relevant authorities.

Opportunities

- 1 Increased opportunities for acquisition.
- Benefiting from the government trend to support the private sector in terms of increasing the private education participation rate to 25%.

Numbers & Statistics

Distance Learning in Ataa Educational company































Investment Highlights

Leading K-12 operator with one of the most diversified offering in KSA

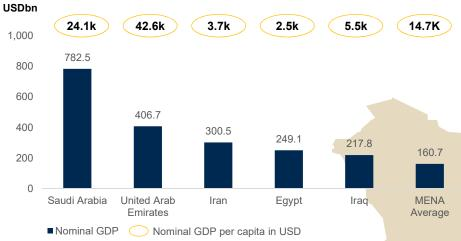
Saudi macroeconomic indicators are highly attractive



3.6%

Bahrain

Largest economy in MENA...



25

1.6%

Saudi Arabia

■ Population

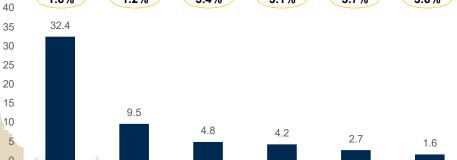
Million

...with the largest population in GCC

1.2%

United Arab

Emirates



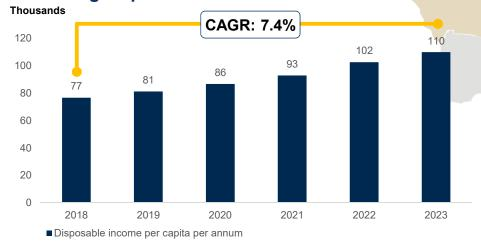
3.1%

Kuwait

3.7%

Qatar

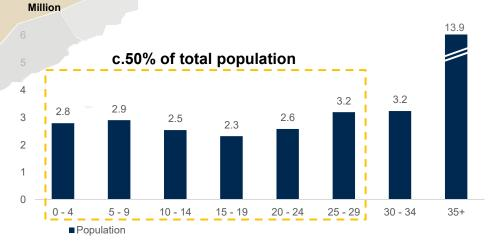
Increasing disposable income...



...with an attractive population dynamics

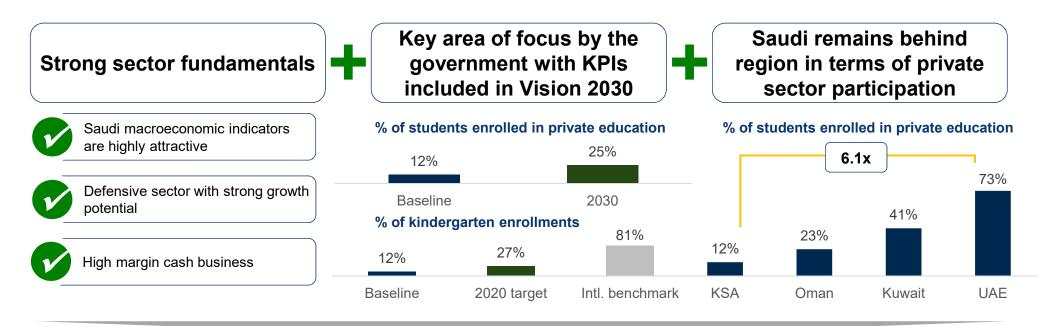
Oman

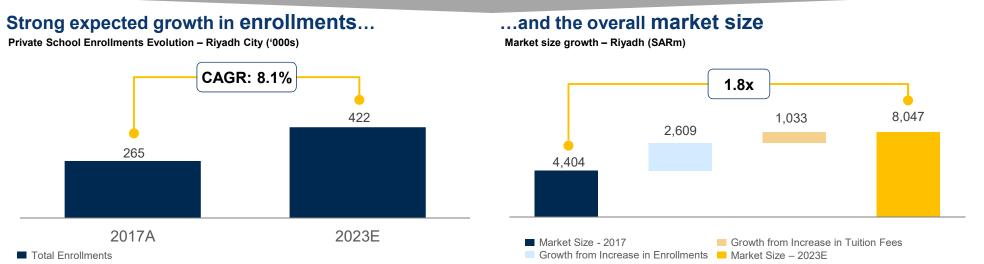
2013-2018 CAGR




Market fundamentals conducive to support growth







Source: ADL, Vision 2030, NTP, Kuwait Statistics Authority, World Bank; Saudi Arabia MoE data; Dubai Statistics Center; UAE MoE data; ADEK Annual 2016-2017 Report; Edarabia; Ministry of Information Affairs Bahrain



Ataa strategy overview

Clear defined strategy to drive growth

Clear defined strategy to drive growth







Enhance academic quality



Maximize schools' utilization



Optimizing operational efficiency



Enriching services provided

Cascade HoldCo strategy into objectives and targets by school

- Leading school in Qiyas Al qudrat and Tahseeli in its catchment areas
- Top scores in international curricula standardized test scores
- Reaching c. 37,000 students through organic and inorganic expansion
- Achieve a ~50% EBITDAR margin
- Increased partnerships with top universities and scientific institutes
- Enhancing non-tuition revenue

- Attracting the best talent pool of teachers
- Incentivizing high performing students
- Implementation of best international practices

- Promoting Ataa's quality of education
- Focus on attracting students at early grades
- Acquisition strategy to enhance utilization levels
- Implementing Ataa's optimization initiatives
- Building performance management capabilities
- Engage with universities and scientific institutes
- Enhanced extra-curricular activities
- E-services/ e-learning



Thank you for your time

Q&A

